



Reed Switch Type Water Level Gauge



This product has a number of reed switches vertically at 1cm intervals. The float with a built-in permanent magnet moves up and down according to change in the water level, and it turns on the switch at a level in the gauge to sense the water level.

The water level is converted to electronic signal, which is input to a water level coder installed at a facility, allowing BCD output and recording to a SD card.

Specifications

Reed switch type water level gauge

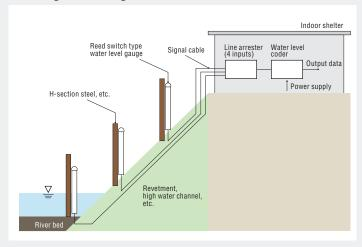
Detection method	Digital signal generated by the magnetic float and reed switches	
Accuracy	±1cm	
Resolution	1cm	
Output Signal	Decimal signal by contact ON / OFF (with voltage)	
Analysis Method	Diode matrix	
Number of output cables	Ones place 10 pieces Tens place 10 pieces Hundreds place Depends on the measurement range	
Arrester circuit	Surve voltage Max.700V (8×20µs)	

■ Dimension table (excluding the float)

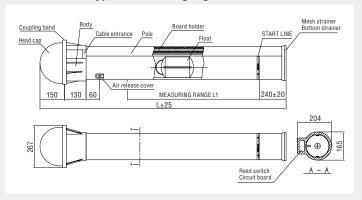
Measuring range(L1)		Weight
1.0m	1,620mm	17.3kg
1.5m	2,120mm	21.8kg
2.0m	2,620mm	25.8kg
2.5m	3,120mm	29.3kg
3.0m	3,620mm	33.3kg
3.5m	4,120mm	37.7kg

Water level coder			
	WLC3-V1—IAIBICIDIEIFIGI		
Model	A) Analog output	0: No, 1: 4 to 20mA, 2: 0 to 5V, 3: 0 to 10mV 0: No, 1: Yes 1 for each, 2: Yes 2 for each 0: No, 1: Yes 0: No 0: No, 1: Yes D1: DC12V, A1: AC100V Blank: RS232C, R4: RS422	
	B) BCD output		
	C) Comparison output D) Printer E) SD Card slot F) Power supply G) Serial output		
Display • Operation	LCD touch panel		
Processing functions	Average calculation None averaging Moving average Weighted average Level setting -999.999m to +999.9	20 sec, 1 min, 5 min, 10 min(every 1 sec) or (every 2 sec) 5 sec, 10 sec, 15 sec (every 1 sec) 999m	
Input type	Reed switch type water level gauge		
Input number	1 (Up to 10 pillars can be connected per water level)		
Power supply	Select from DC12V or AC100V 50/60Hz		
Dimensions	480W x 99H x 300D mm (excluding protruding parts)		
Weight	7kg or less		
Output	1) Analog output 2) BCD output 3) Comparative output 4) Card recording	2 channels at 1 input, select from 4 to 20mA, 0 to 5V or 0 to 10mV 2 channels (Max.) at 1 input, BCD output 5 digits with odd parity 8 points at 1 input (A,B,C,D≦H or A,B,C,D≧H), Non-voltage A contact (Photo MOS relay output) Recording media: SD card (Maximum 2GB) Recording Interval: No, 1, 2, 5, 10, 15, 20, 30 (min), 1, 2, 3, 6 (hour) Recording capacity: 1 year or more (at 1 min recording)	

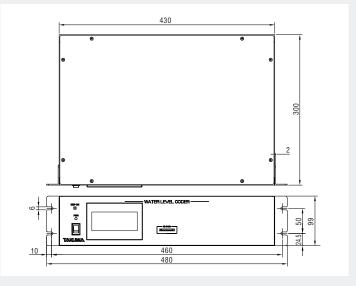
Configuration diagram



Reed switch type water level gauge



Water level coder





Inquiry:E-mail e-info@takuwa.co.jp

1-4-15 Uchi-kanda, Chiyoda-ku, Tokyo 101-0047 Japan Tel:+81-3-3291-5380,Fax:+81-3-3291-5226

